# DESIGN QUALIFICATION FOR

# WEIGHING, DISPENSING & COMPOUNDING ISOLATOR

**DOCUMENT NO. - FTIL/RASTAGEN/DQ/VD/001** 

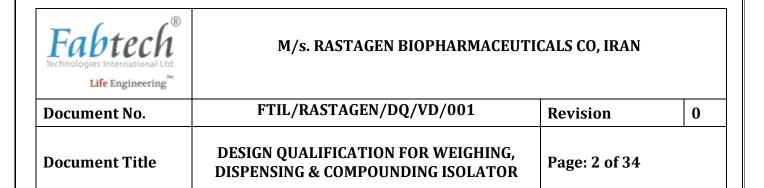


# M/s. RASTAGEN BIOPHARMACEUTICALS CO, IRAN

717, Janki Centre, Off Veera Desai Road, Andheri (W),

Mumbai 400053, India Phone:-+912261592900

Website: www.fabtechnologies.com Email: sales@fabtechnologies.com



### **TABLE OF CONTENTS**

1.	SYSTEM INFORMATION4
2.	INTRODUCTION AND PURPOSE OF DOCUMENTS4
3.	BASIC EQUIPMENT5
4.	COPYRIGHT6
5.	OBJECTIVE6
6.	CARRYING OUT QUALIFICATION AND DOCUMENTATION7
7.	INFORMATION FLOW & FEEDBACK PROCESS8
8.	SCOPE8
9.	REFERENCE9
10.	RESPONSIBILITIES9
	CUSTOMER: M/s. RASTAGEN BIOPHARMACEUTICALS CO9
	MANUFACTURER'S: M/s. FABTECH TECHNOLOGIES INTERNATIONAL LTD9
11.	ATTACHMENTS
12.	DOCUMENTATION SPECIFICATION
13.	cGMP REQUIREMENT SPECIFICATION
14.	OPERATING PROCEDURE
<b>15</b> .	COMPONENTS SPECIFICATION
16.	INSTRUMENTATION COMPONENTS SPECIFICATION
17.	MATERIAL CONSTRUCTION
18.	UTILITY SPECIFICATION
19.	21 CFR COMPLIANCE



20.	SAFETY SPECIFICATION	27
21.	LIST OF CERTIFICATES	28
22.	LIST OF DOCUMENTS	28
23.	TRAINING SERVICE	29
24.	SUMMARY	29
25.	CONCLUSION	30
26.	APPROVAL SHEET	31
27.	ABBREVIATIONS	32
28.	CUSTOMER SUPPORT CELL	34

DISPENSING & COMPOUNDING ISOLATOR

0

Fabtech Technologies International Ltd  Life Engineering	M/s. RASTAGEN BIOPHARMACEUTICALS CO, IRAN		
Document No.	FTIL/RASTAGEN/DQ/VD/001	Revision	0
Document Title	DESIGN QUALIFICATION FOR WEIGHING, DISPENSING & COMPOUNDING ISOLATOR	Page: 4 of 34	

### 1. SYSTEM INFORMATION

EQUIPMENT	WEIGHING, DISPENSING & COMPOUNDING ISOLATOR
MANUFACTURER	M/s. FABTECH TECHNOLOGIES INTERNATIONAL LTD
CUSTOMER	M/s. RASTAGEN BIOPHARMACEUTICALS CO, IRAN.
SERIAL NO.	FTIL/20/046
YEAR	2020-21
SITE	IRAN

### 2. INTRODUCTION AND PURPOSE OF DOCUMENTS

- We are an engineering solutions company working as an essential piece of massive life sciences ecosystem. By bringing together our customers, partners, industry leaders, regulators and governments, we effect greater impact and bring our mission to life.
- Our purpose is reflected through our strategy, approach and objectives. We
  consciously evaluate our performance through a broader lens for creating value –
  economic benefits to our customers, environmental benefits for a greener planet
  and social benefits to people everywhere.
- Our start-to-finish engineering solutions help you accelerate growth and optimize costs. With every project we take on, irrespective of size, complexity, or geography, we commit resources, people, know-how and technology to deliver a successful outcome.
- Our purpose is deeply rooted in our belief that all lives have equal value. Together with our customers and partners, we're building pharmaceutical and biotech

Fabtech Technologies International Ltd  Life Engineering	M/s. RASTAGEN BIOPHARMACEUTICALS CO, IRAN		
Document No.	FTIL/RASTAGEN/DQ/VD/001	Revision	0
Document Title	DESIGN QUALIFICATION FOR WEIGHING, DISPENSING & COMPOUNDING ISOLATOR	Page: 5 of 34	

capability, so everyone, wherever they are in the world has the same access to affordable life-saving medicines.

- Design Qualification (DQ) is carried out to analyze that the design and documentation for the equipment meets the M/s RASTAGEN BIOPHARMACEUTICALS CO. Requirements and design intentions of product, process, safety, regulatory bodies and GMP obligations. This document is prepared as per technical specification /URS from M/s. RASTAGEN BIOPHARMACEUTICALS CO.
- Based on the application and containment requirement, This Isolator is designed to work under Negative pressure with respect to atmosphere.
- Fabtech's Isolator utilizes physical and aerodynamic means to create improved levels of separations between inside and outside of a defined volume. Physical separation means include both rigid and flexible barriers. Aerodynamic means include air flow with filtration. System is designed to operate under a negative pressure with between 80 Pa to 100 Pa. With engineered air supply & control by client.

# 3. BASIC EQUIPMENT

ISOLATOR operation. The control system for isolator will effect containment and also monitor, control and alarm pressure inside the isolator. The unit will run at negative pressure with turbulent air flow in the working chamber. In the case of a containment breach, the unit will alarm and provide glove 'in rush' protection until rectified.

The products to be handled are designated with an OEL level 5 (<1  $\mu$ G/ M3 TWA) operation. Proposed isolation systems are designed to work under negative pressure with

Fabtech Technologies International Ltd  Life Engineering	M/s. RASTAGEN BIOPHARMACEUTICALS CO, IRAN		
Document No.	FTIL/RASTAGEN/DQ/VD/001	Revision	0
Document Title	DESIGN QUALIFICATION FOR WEIGHING, DISPENSING & COMPOUNDING ISOLATOR	Page: 6 of 34	

respect to ambient and conforms leak test class 3 as per leak test classified in ISO 10648 – 2 standards.

### 4. COPYRIGHT

These documents were drawn up for the aforementioned customer. Without written approval, these documents must not in any way be reproduced, transmitted, sent, stored in a data processing system or translated to another language, neither in whole nor in part.

### 5. OBJECTIVE

This document summarizes the Design Qualification of **WEIGHING**, **DISPENSING & COMPOUNDING ISOLATOR** that will be installed at the **M/s. RASTAGEN BIOPHARMACEUTICALS CO.** 

The purpose of the Design Qualification (DQ) is to provide the specifications and operation requirements of the equipment on the basis of which it is designed, engineered and supplied as per cGMP guidelines. It is used to specify the requirements for the Installation Qualification of the equipment.

The Qualification Documents are intended to help you to perform machine qualification or re-qualification completely and correctly, and to document this in such a way that the qualification steps are transparent and understandable to inspectors in the event of a review.

Fabtech Technologies International Ltd  Life Engineering  ®	M/s. RASTAGEN BIOPHARMACEUTICALS CO, IRAN		
Document No.	FTIL/RASTAGEN/DQ/VD/001	Revision	0
Document Title	DESIGN QUALIFICATION FOR WEIGHING, DISPENSING & COMPOUNDING ISOLATOR	Page: 7 of 34	

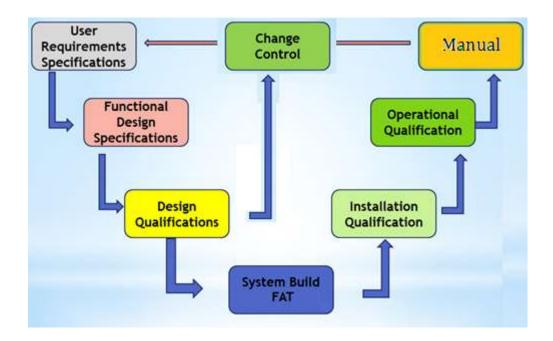
# 6. CARRYING OUT QUALIFICATION AND DOCUMENTATION

The process of machine qualification must be undertaken in parallel with the development of the machine. Proceed as follows.

- You will find a detailed description of the machine and its assemblies as well
  as detailed instructions for correctly and safely carrying out individual
  operations on the machine.
- Read the Qualification Documents in detail.
- Make sure the complete machine documentation is available. You will need it during qualification.
- Draw up a qualification plan. Fabtech has already established a qualification plan for you. Please read the qualification plan and add to it if necessary.
- Now successively perform the Design Qualification, Installation Qualification,
   Operational Qualification tests.
- Document the tests, following the rules described inside each test document.
- Archive the Qualification Documents in a controlled location.

Fabtech Technologies International Ltd  Life Engineering	M/s. RASTAGEN BIOPHARMACEUTICALS CO, IRAN		
Document No.	FTIL/RASTAGEN/DQ/VD/001	Revision	0
Document Title	DESIGN QUALIFICATION FOR WEIGHING, DISPENSING & COMPOUNDING ISOLATOR	Page: 8 of 34	

### 7. INFORMATION FLOW & FEEDBACK PROCESS



## 8. SCOPE

- This Design Qualification is limited to M/s. RASTAGEN BIOPHARMACEUTICALS
   CO. and will also cover responsibilities like acceptance criteria and technical specifications. This qualification document is part of a validation activity for the WEIGHING, DISPENSING & COMPOUNDING ISOLATOR.
- Qualification of support utilities is not within the scope of the qualification document. The equipment shall operate under dust free environment and conditions as per the cGMP requirements.

Fabtech Technologies International Ltd  Life Engineering	M/s. RASTAGEN BIOPHARMACEUTICALS CO, IRAN		
Document No.	FTIL/RASTAGEN/DQ/VD/001	Revision	0
Document Title	DESIGN QUALIFICATION FOR WEIGHING, DISPENSING & COMPOUNDING ISOLATOR	Page: 9 of 34	

### 9. REFERENCE

- As per Approved GA Drawing.
- Customer PO.
- URS

### 10. RESPONSIBILITIES

### CUSTOMER: M/s. RASTAGEN BIOPHARMACUTICALS CO.

- For providing complete User requirement specifications for design along with Purchase Order.
- Approval of DQ.

### MANUFACTURER'S: M/s. FABTECH TECHNOLOGIES INTERNATIONAL LTD.

- To manufacture and supply the equipment incorporating all the specifications as per User requirement specifications.
- To assist client for successful installation & commissioning at the site.
- To design, engineer and provide the complete technical details of the equipment pertaining to its design qualification viz.
- Specification of the sub-components/ bought out items, their make, model, quantity.
- Details of Utilities.
- Identification of components.
- Material of construction of components.
- Safety features and alarms.
- Pre-installation requirements.

Fabtech Technologies International Ltd  Life Engineering	M/s. RASTAGEN BIOPHARMACEUTICALS CO, IRAN		
Document No.	FTIL/RASTAGEN/DQ/VD/001	Revision	0
Document Title	DESIGN QUALIFICATION FOR WEIGHING, DISPENSING & COMPOUNDING ISOLATOR	Page: 10 of 34	

# 11. ATTACHMENTS

• DQ test sheets, detailing the objective, method and acceptance criteria for each of the above qualification tests are as attached below and must be completed

# 12. DOCUMENTATION SPECIFICATION

DOCUMENTS	REFERENCE NO
GA Drawing	FTIL-DRI-RBC-2021-05-(R4)
P & ID Drawing	FTIL-P&ID-RBC- 2021-05-(R0)
Electrical Wiring Diagram	FTIL-ED-RBC-2021-05-(R0)

Fabtech Technologies International Ltd  Life Engineering	M/s. RASTAGEN BIOPHARMACEUTICALS CO, IRAN		
Document No.	FTIL/RASTAGEN/DQ/VD/001	Revision	0
Document Title	DESIGN QUALIFICATION FOR WEIGHING, DISPENSING & COMPOUNDING ISOLATOR	Page: 11 of 34	

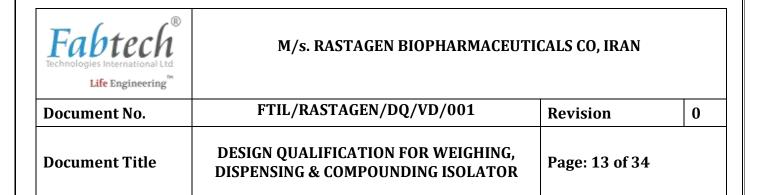
# 13. cGMP REQUIREMENT SPECIFICATION

cGMP	Design Criteria	Acceptance Criteria	
Requirement	Design Criteria	Acceptance Criteria	
1) MOC	MOC of Main chamber Should be		
	SS316L.	MOC of Main Chamber – SS316L	
	And the MOC of the non-contact	And	
	Parts should be SS304.	MOC of Non-Contact Parts -SS304	
2) Finish	External : Matt Finish	Finish should be as per	
	(≤ 0.6 μm)	Technical details requirement.	
	Internal: Mirror Finish		
	(≤ 0.4 μm)		
3) Gaskets	Sponge Gaskets and Inflatable Gasket	Sponge Gaskets and Inflatable Gasket	
	Are used.	Are used. Food grade gaskets should be	
		non-shredding, process	
		Compatible, washable and easily	
		Accessible.	
4) Exposed	Dome Bolts and nuts are to be used In	No exposed threaded Fasteners.	
Threaded	All wetted area.		
Fasteners			
5) Crevices /	Radius of curvature of 12.5 mm to	No crevices. Round corners. Smooth	
corners (for	facilitate cleaning and sterilization	Surfaces.	
contact surface	Operations.		
areas)			



Late Engineering			
Document No.	FTIL/RASTAGEN/DQ/VD/001	Revision	0
Document Title	DESIGN QUALIFICATION FOR WEIGHING, DISPENSING & COMPOUNDING ISOLATOR	Page: 12 of 34	

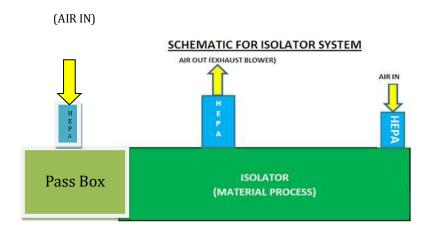
6) Cleaning	Main Chamber should be cleaned	All Parts are easily accessible for
		cleaning with purified water and
		compressed air through Spray gun.
7) OEL	Isolator as per design criteria will	Isolator as per design criteria will
	Follow OEL Level-5.	Follow the limit of <1 $\mu$ G/ M3 TWA.
8)АСРН	Not Less than 20-40 Air Change per	Not Less than 20-40 Air Change per hour
	hour (ACPH) for room air ventilation	(ACPH) for room air ventilation and
	and settable on VFD and operated	settable on VFD and operated through
	through console.	console.
9)Pressure	The actual reading (measured	The actual reading (measured values
zoning inside	values by DPT) & the chamber	by DPT) & the chamber should
the chamber	should maintain the desire	maintain the desire negative pressure
	negative pressure (-80 pa to -100	(-80 pa to -100 pa).
	pa).	
10) Leak Test	The Isolator should comply to	The Isolator should comply to
	ISO10648-2 class 3.	ISO10648-2 class 3.



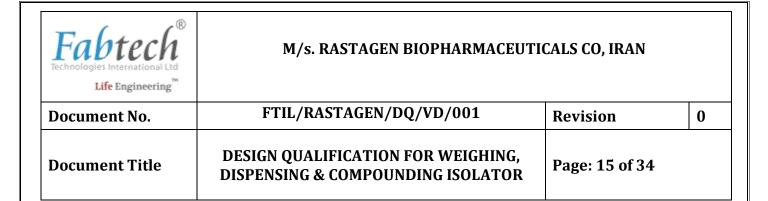
11) Welding	All Stainless steel components are	All Stainless steel components are
	welded using TIG method in Argon	welded using TIG method in Argon
	atmosphere, then these weld	atmosphere, then these weld points
	points are grinded and smoothen	are grinded and smoothen by surface
	by surface finish techniques, all	finish techniques, all inter points are
	inter points are mirror polished	mirror polished and no open welding
	and no open welding points will be	points will be observed at the
	observed at the product contact	product contact area.
	area.	
12) Isolator	Isolator Chamber Air Classification	ISO Cass-7
	in Class-7. Isolator is Designed to	
	Single Pass System.	
13) Temp. & RH	Temperature NMT 25° C,	Actual readings should be
	% of RH NMT 55	maintaining the desire ranges.

Fabtech Technologies International Ltd  Life Engineering  R	M/s. RASTAGEN BIOPHARMACEUTICALS CO, IRAN		
Document No.	FTIL/RASTAGEN/DQ/VD/001	Revision	0
Document Title	DESIGN QUALIFICATION FOR WEIGHING, DISPENSING & COMPOUNDING ISOLATOR	Page: 14 of 34	

### 14. OPERATING PROCEDURE



- Isolator is design to maintain negative pressure (-40 Pa to -60 Pa) inside the chamber to avoid contamination during operation. Air from room enters into pass box, and chamber through HEPA filters with the help of suction created by exhaust blower. From pass box, air further travels to main chamber through HEPA filter and same exhaust blower will exhaust the air outside the room through HEPA filter. During process ISO-7, class shall be maintained in chamber.
- Material transfer takes place in contained way with the help of Intermediate door.
   Before material transfer isolator shall give green indication which ensure the required negative pressure is available inside the isolator.
- After completion of process, material discharge in contained way through Pass box at the side of the Chamber.



## 15. COMPONENTS SPECIFICATION

GLOVE PORT	
Make	Shyam enterprises
Туре	Elliptical
MOC	Delrin
Size	200 X 300 mm ( Elliptical)
Location	Front side of the Chamber
Quantity	06 No's
GLOVES	
Make	Piercan/Equivalent
Size	8"x32"Length
Material	Hypalon
Location	Front side of the Pass box
Quantity	06 No's
GLOVE PORT	
Make	Shyam enterprises
Type	Round type
MOC	Delrin
Size	Dia. 150 mm
Location	Front side of the pass box



Document No.	FTIL/RASTAGEN/DQ/VD/001	Revision	0
Document Title	DESIGN QUALIFICATION FOR WEIGHING, DISPENSING & COMPOUNDING ISOLATOR	Page: 16 of 34	

GLOVES	
Make	Piercan
Size	6"x32"Length
Material	Hypalon
Location	Front side of the Passbox
LIGHT	
Make	Banner
Туре	N-FLP
Location	Top side of the chamber
Quantity	01 No's.
BALL VALVE	
Make	Aira/Equivalent
MOC	SS 316
Size	Diameter 1"
Location	Back side of the chamber
DIAPHRAGM VA	LVE
Make	Aira/Equivalent
MOC	SS 316 L
Size	Diameter 1"
Location	Connection of Drain Line
INFLATABLE GA	SKET



Document No.	FTIL/RASTAGEN/DQ/VD/001	Revision	0
Document Title	DESIGN QUALIFICATION FOR WEIGHING, DISPENSING & COMPOUNDING ISOLATOR	Page: 17 of 34	

Make	Acrosil/Equivalent
MOC	Silicone
Location	Front side of the chamber
GAS SPRING CYLIN	IDER
Make	Zion/Equivalent
Location	Front side of the chamber
Quantity	02 No's
TOUGHENED GLAS	SS S
Manufacturer	Amafhh Glass Tuff/Equivalent
Туре	Toughened Glass
Size	12 mm Thickness
Location	Front side of the chamber and Pass box
Quantity	02 No's
ROXTEC ROUND S	EAL
Make	Roxtec India Pvt. Ltd.
Туре	Roxtec Round Seal RS25 AISI 316/RS00100251023
Location	Back side of the chamber
Quantity	02 No's
HEPA FILTER (FOI	R INLET)
Make	AAF/Equivalent



Document No.	FTIL/RASTAGEN/DQ/VD/001	Revision	0
Document Title	DESIGN QUALIFICATION FOR WEIGHING, DISPENSING & COMPOUNDING ISOLATOR	Page: 18 of 34	

Efficiency	Efficiency (%) 99.999 down to 0.3μ
Class	H-14
HEPA FILTER (FO	OR EXHAUST)
Make	AAF/Equivalent
Efficiency	Efficiency (%) 99.999 down to 0.3μ
Class	H-14
Location	Top side of the chamber and pass box
MOTOR	
Make	Hindustan
Туре	NFLP
Voltage	380 V
НР	0.5 HP
RPM	2880
Location	Inside the service panel
Quantity	01 No.
BLOWER	
Make	Parth Engineering Works/Equivalent
Capacity	(Fan Capacity: 100 CFM)
Location	Inside the service panel
Quantity	01 No.



Late Engineering			
Document No.	FTIL/RASTAGEN/DQ/VD/001	Revision	0
Document Title	DESIGN QUALIFICATION FOR WEIGHING, DISPENSING & COMPOUNDING ISOLATOR	Page: 19 of 34	

ELECTROMAGNETIC INTERLOCK		
Make	Schemersal	
Location	Front side of the chamber and front side of the pass box and inside the	
	pass box and chamber	
Quantity	03 Nos.	
CATCH POT		
Make	S & S Enterprises/Equivalent	
Capacity	50 L	
MOC	SS 304	
Location	Bottom side of the Pass Box	
Quantity	01 No.	
SS BOURDON PR	ESSURE GAUGE	
Make	LA	
Range	0-10.6 kg/cm2	
Location	Top of Catch Pot	
Quantity	01 No.	
ANTI VIBRATION	N PAD	
MOC	Silicone food grade rubber	
Location	In side of the chamber	
Quantity	01 Nos.	
CHAMBER		



0			
Document No.	FTIL/RASTAGEN/DQ/VD/001	Revision	0
Document Title	DESIGN QUALIFICATION FOR WEIGHING, DISPENSING & COMPOUNDING ISOLATOR	Page: 20 of 34	

Manufacturer	Fabtech	
Description	SS Sheet (3 mm Thickness)	
MOC	SS 316L	
PASS BOX		
Manufacturer	Fabtech	
Description	SS Sheet (3 mm Thickness)	
MOC	SS 316L	
SERVICE PANEL		
Manufacturer	Fabtech	
Description	SS Sheet (1.6 mm Thickness)	
MOC	SS304	
CONTROL PANEL		
Manufacturer	Fabtech	
Description	SS Sheet (1.6 mm Thickness)	
MOC	SS304	
Quantity	01 Nos.	
SS STAND		
Manufacturer	Fabtech	
Description	SS Square Pipe	
MOC	SS 304	
Quantity	01 Nos.	

Fabtech Technologies International Ltd  Life Engineering	M/s. RASTAGEN BIOPHARMACEUTICALS CO, IRAN		
Document No.	FTIL/RASTAGEN/DQ/VD/001	Revision	0
Document Title	DESIGN QUALIFICATION FOR WEIGHING, DISPENSING & COMPOUNDING ISOLATOR	Page: 21 of 34	

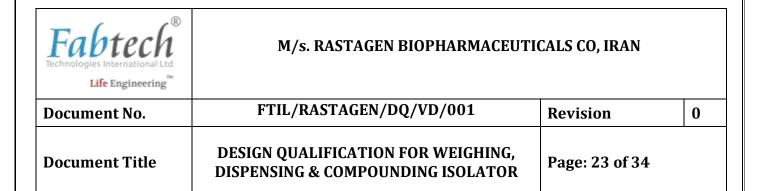
# 16. INSTRUMENTATION COMPONENTS SPECIFICATION

DIGITAL DIFFERENTIAL PRESSURE GAUGE		
Make	Dwyer	
Model No.	DM-2000	
Range	5.00 " W.C	
Location	Front side of the service panel	
Quantity	08 No's	
VFD		
Make	Siemens	
Description	Sinamics G120C PN	
Location	Inside the control panel	
Quantity	01 No.	
PLC		
Make	Siemens	
Description	S7 1200	
Location	Inside the Control panel	
Quantity	01 No.	



Document No.	FTIL/RASTAGEN/DQ/VD/001	Revision	0
Document Title	DESIGN QUALIFICATION FOR WEIGHING, DISPENSING & COMPOUNDING ISOLATOR	Page: 22 of 34	

НМІ	
Make	Siemens
Size	9"
Description	TP 900
Location	Front of panel
Quantity	01 No.
DIFFERENTIAL PR	RESSURE TRANSMITTER
Make	Dwyer
Model No.	MSII
Range	0-2.0 " W.C.
Accuracy	±0.5% F.S.
Quantity	01 No.
MINI REGULATOR	WITH PRESSURE SWITCH
Make	SMC
Model No.	AR20-F02BG1-B
Location	At Pneumatic Panel
Quantity	01 Nos.



PRESSURE REGU	ATOR	
Make	SMC	
Model No.	IR2020-2GB1	
Location	At Pneumatic Panel	
Quantity	01 No.	
SOLENOID VALVI		
Make	SMC	
Model	V0307	
Location	Inside the Service Panel	
Quantity	02 Nos.	
RH+ TEMPERATU	RE SENSOR	
Make	Radix	
Model No.	SC806	
Accuracy	±2 % RH/ ±0.5 %	
Range	0-100°c/0-100%	
Quantity	01 No.	

Fabtech Technologies International Ltd  Life Engineering	M/s. RASTAGEN BIOPHARMACEUTICALS CO, IRAN		
Document No.	FTIL/RASTAGEN/DQ/VD/001	Revision	0
Document Title	DESIGN QUALIFICATION FOR WEIGHING, DISPENSING & COMPOUNDING ISOLATOR	Page: 24 of 34	

# 17. MATERIAL CONSTRUCTION

SR.NO	COMPONENTS	SPECIFIED
1.	Main Chamber	SS 316L 3 mm THK Sheet
2.	Pass Box	SS 316L 3 mm THK Sheet
3.	Service Panel	SS 304 1.6 mm THK Sheet
4.	Control Panel	SS 304 1.6 mm THK Sheet
5.	S.S. Stand	SS 304 40mm x 40 mm x 2 mm Sq. Pipe

Fabtech Technologies International Ltd  Life Engineering	M/s. RASTAGEN BIOPHARMACEUTICALS CO, IRAN		
Document No.	FTIL/RASTAGEN/DQ/VD/001	Revision	0
Document Title	DESIGN QUALIFICATION FOR WEIGHING, DISPENSING & COMPOUNDING ISOLATOR	Page: 25 of 34	

# 18. UTILITY SPECIFICATION

SR. NO.	UTILITY	STD SPECIFICATION
1.	Power Supply	380 V/50 HZ/3 PH
2.	Main Cable Size	2.5 mm <sup>2</sup> CU.4 Core
3.	Compressed Air	2-6 Kg/Cm <sup>2</sup>

Fabtech Technologies International Ltd  Life Engineering	M/s. RASTAGEN BIOPHARMACEUTICALS CO, IRAN		
Document No.	FTIL/RASTAGEN/DQ/VD/001	Revision	0
Document Title	DESIGN QUALIFICATION FOR WEIGHING, DISPENSING & COMPOUNDING ISOLATOR	Page: 26 of 34	

### 19. 21 CFR COMPLIANCE

The regulation 21 CFR Part 11 "Electronic Records; Electronic Signatures" of the US Regulatory Agency Food and Drug Administration (FDA) was enacted in 1997.

21 CFR Part 11 defines the FDA acceptance criteria for the use of electronic records and electronic signatures in place of records in paper form and handwritten signatures on paper. Following parameters considered in our design philosophy.

- Non-Editable Data
- Electronic Signature
- Audit Trail
- Alarm Report
- Offline Printing
- On Line Printing
- Multiuser
- Data Logging

Thus, the equipment manufactured by **M/s. FABTECH TECHNOLOGIES INTERNATIONAL LTD** to supply **M/s. RASTAGEN BIOPHARMACEUTICALS CO.** is in accordance with the above-mentioned 21 CFR Part 11 compliance.

Fabtech Technologies International Ltd  Life Engineering  ®	M/s. RASTAGEN BIOPHARMACEUTICALS CO, IRAN			
Document No.	FTIL/RASTAGEN/DQ/VD/001	Revision	0	
Document Title	DESIGN QUALIFICATION FOR WEIGHING, DISPENSING & COMPOUNDING ISOLATOR	Page: 27 of 34		

# 20. SAFETY SPECIFICATION

SAFETY REQUIREMENT	ACCEPTANCE CRITERIA	DESIGN CRITERIA
1) Emergency	Easily accessible location for	The Mushroom headed Lockout Emergency
Stops	operator	Stops are suitably located in <b>Operating</b>
		Panel.
2) Noise Levels	Should not exceed 75 decibels	WEIGHING, DISPENSING &
	averaged over source operative	COMPOUNDING ISOLATOR should be
	period at a distance of 1000 mm	designed so as not to exceed the pre-defined
	From the noise source at a height	acceptance criteria for noise levels of 75
	of 1500 mm.	decibels.
3) Lux Level	Using the Lux meter to check the	Light Level acceptable as per design norms.
	lighting level in the upper	For CFL Lamp Minimum Illumination level of
	chamber of the isolator at 5 points	main chamber will be more than 300 L.
	and make the average of all points	
	to find out the exact illumination	
	level.	
4) Alarms	All Alarms defined in pt. No. 19	The Alarms correctly incorporated as per
	above are incorporated.	The process flow and inter-linkages.

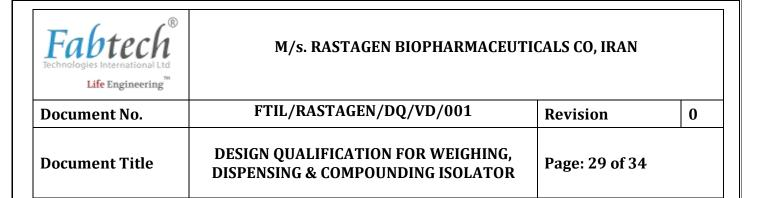
Fabtech Technologies International Ltd  Life Engineering	M/s. RASTAGEN BIOPHARMACEUTICALS CO, IRAN			
Document No.	FTIL/RASTAGEN/DQ/VD/001	Revision	0	
Document Title	DESIGN QUALIFICATION FOR WEIGHING, DISPENSING & COMPOUNDING ISOLATOR	Page: 28 of 34		

# 21. LIST OF CERTIFICATES

SR. NO.	NAME	DOCUMENT
1.	Isolator MOC	Material Test Certificate
2.	Motor Blower	Test Certificate
3.	Gloves	Test Certificate
4.	Glove Port	Test Certificate
5.	Light	Test Certificate
6.	Filters	Test Certificate
7.	RH & Temperature Sensor	Test Certificate
8.	Digital Gauge	Test Certificate
9.	DPT	Test Certificate
10.	Diaphragm Valve	Test Certificate
11.	Gaskets	Test Certificate
12.	VFD	Test Certificate
13.	PLC	Test Certificate
14.	HMI	Test Certificate
15.	Catch pot	Test Certificate
16.	Roxtec Gland	Test Certificate

# 22. LIST OF DOCUMENTS

**M/s. Fabtech Technologies International Ltd** will provide following qualification, Documents at the time of below mentioned activity DQ/IQ/OQ, FAT.

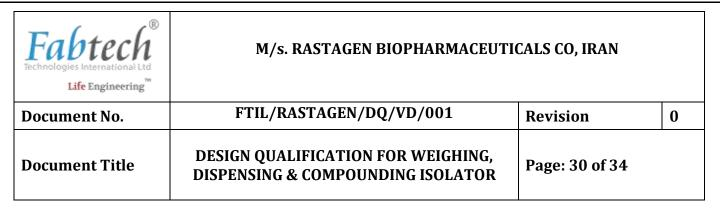


SR. NO	TITLE OF DOCUMENT
1.	Design Qualification
2.	Approved GA
3.	Factory Acceptance Test, MOC, Bought Out Test Certificates
4.	As Built GA, Electrical Drawing , P & ID Drawing
5.	Installation, Maintenance & Operating Instruction Manual
6.	Installation Qualification
7.	Operation Qualification

### 23. TRAINING SERVICE

Fabtech qualified engineers will provide training for operation, assembling, disassembling, safety measures, trouble shooting, cleaning, maintenance, PLC automation and for qualification of isolator.

### 24. SUMMARY



# 25. CONCLUSION

Fabtech Technologies International Ltd  Life Engineering	M/s. RASTAGEN BIOPHARMACEUTICALS CO, IRAN			
Document No.	FTIL/RASTAGEN/DQ/VD/001	Revision	0	
Document Title	DESIGN QUALIFICATION FOR WEIGHING, DISPENSING & COMPOUNDING ISOLATOR	Page: 31 of 34		

# 26. APPROVAL SHEET

M/s. FABTECH TECHNOLOGIES INTERNATIONAL LTD.						
Name Department Designation Signature Date						

M/s. RASTAGEN BIOPHARMACEUTICALS CO, IRAN					
Name	Department	Designation	Signature	Date	

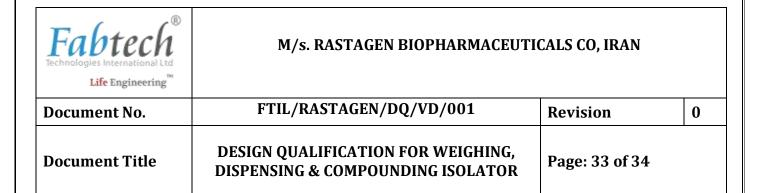
# **REVISION HISTORY**

SR. NO.	REVISION	DATE	REVISION SUMMARY

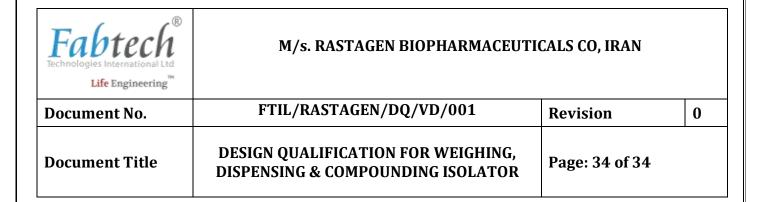
Fabtech Technologies International Ltd  Life Engineering  ®	M/s. RASTAGEN BIOPHARMACEUTICALS CO, IRAN		
Document No.	FTIL/RASTAGEN/DQ/VD/001	Revision	0
Document Title	DESIGN QUALIFICATION FOR WEIGHING, DISPENSING & COMPOUNDING ISOLATOR	Page: 32 of 34	

# **27. ABBREVIATIONS**

ABBREVIATIONS	FULL FORM
FTIL	FABTECH TECHNOLOGIES INTERNATIONAL LTD
Стр	Current Good Manufacturing Practices
DQ	Design Qualification
FAT	Factory Acceptance test
SAT	Site Acceptance test
GA	General Assembly
НМІ	Human Machine Interface
IQ	Installation Qualification
MOC	Material of Construction
MS	Mild Steel
OA	Order Acknowledgement
OQ	Operational Qualification
P&ID	Process & Instrumentation Diagram
PLC	Programmable Logic Controller
PO	Purchase Order
QA	Quality Assurance
QC	Quality Control



RH	Relative Humidity
SOP	Standard Operating Procedure
SS	Stainless Steel
TC	Tri-clover
VFD	Variable Frequency Drive
GEP	Good Engineering practices
AISI	American Iron & Steel Institute
MS	Mild Steel
FLP	Flame Proof
CFM	Cubic Feet Per Minute



### 28. CUSTOMER SUPPORT CELL

# **Head Office:**



615, Janki Centre, Off. Veera Desai Road, Andheri (W), Mumbai, India.

Phone: 022 – 61592800

# **Factory:**



Plot No.-Green Industrial Park, Tina Udyog Bhawan Plot No.-1,Survey No.185 (P), Dongri Pada, Kaman —Bhiwandi Highway Road Vasai-East, Dist: Thane-401208.